## **How to Construct a Bait Station**


Modified T-type

## Materials

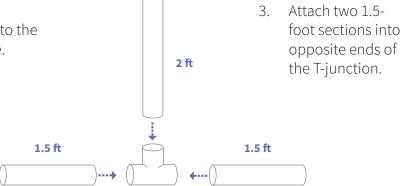
- Eight feet of 4-inch PVC/NDS drainage pipe
- One T-junction
- Two 4-inch to 3-inch reducers
- Two 45° connectors
- One end cap
- PVC tape, PVC cement, or silicon glue
- Label

## **Assembly**

1. Cut the PVC pipe into one 2-foot section and four 1.5-foot sections.



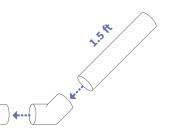
2. Attach the T-junction to the 2-foot pipe.

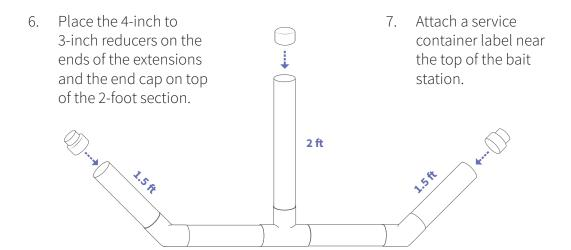


4. Place the 45° connectors on the ends of the bait station legs (1.5-foot sections).



5. Place the two remaining 1.5-foot sections on the ends of the 45° connectors.







Visit www.groundsquirrelbmp.com for more information about ground squirrel management.

